### **Specialty Products - Detonator and Pulse Energy**

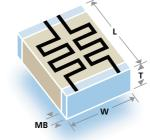
### Designed for oil field exploration and perforation

These high temperature, high energy, capacitors are manufactured with a dielectric formulation designed for reliable operation under single or multiple pulse firing applications. Energy density exceeds that of conventional Class 1 materials and offers excellent short duration pulse delivery at temperatures to 200°C. Discharge pulse width which is typically less than 100 nanoseconds will vary with load conditions which are influenced by inductive and resistive load components.

All parts are 100% tested to Novacap High Reliability Pulse Screening tests and are evaluated at temperature extremes up to 200°C consistent with munitions and oil field exploration/seismic detonation conditions.

As an added safety feature, these pulse discharge capacitors can be supplied with integral bleed resistors at various resistance values. With exceptionally low ESR and low signal distortion, additional applications at high temperature include power supply filtering, energy storage and coupling/decoupling. When operated at temperatures less than 200°C, higher capacitance values are available.





#### **Dimensions - inches/mm**

Size	1825	2225	3040	3640	4040	5550	6560	7565
Length L	0.180/4.57 ±0.012/0.305	0.220/5.59 ±0.015/0.381	0.300/7.62 ±0.015/0.381	0.360/9.15 ±0.018/0.457	0.400/10.2 ±0.020.508	0.550/14.0 ±0.028/0.711	0.650/16.5 0.750/19.1 ±0.033/0.838 ±0.038/0.965	
Width W	0.250/6.35	0.250/6.35	0.400/10.2	0.400/10.2	0.400/10.2	0.500/12.7	0.600/15.2	0.650/16.5
	±0.015/0.381	±0.015/0.381	±0.020/0.508	±0.020/0.508	±0.020/0.508	±0.025/0.635	±0.030/0.762	±0.033/0.838
End Band MB	0.024/0.610	0.030/0.762	0.030/0.762	0.030/0.762	0.040/1.02	0.040/1.02	0.040/1.02	0.040/1.02
	±0.0140.356	±0.015/0.381	±0.015/0.381	±0.015/0.381	±0.020/0.508	±0.020/0.508	±0.020/0.508	±0.020/0.508

### **Pulse Energy - Capacitance and Voltage Selection**

Size	1825	2225	3040	3640		4040	5550	6560	7565
Tmax inches: mm:	*0.140 3.56	*0.150 3.81	0.250 6.35	0.200 5.08	*0.250 6.35	0.300 7.62	0.300 7.62	0.300 7.62	0.300 7.62
1kV	463	633	204	204	224	254	394	614	724
1.1kV	393	543	184	184	214	244	354	564	674
1.2kV	353	483	174	174	204	224	334	524	624
1.3kV	283	393	164	174	194	204	314	474	574
1.4kV	263	373	154	164	194	204	294	454	544
1.5kV	233	333	144	154	184	194	274	414	514
1.6kV	193	273	124	124	154	174	254	394	464
1.7kV	153	203	963	963	124	154	224	354	414
1.8kV	123	173	793	793	104	134	204	324	374
1.9kV	103	133	653	653	853	104	174	254	294
2kV	842	113	563	563	723	913	144	224	254
2.5kV	472	682	313	313	403	503	833	134	154
3kV	162	202	113	113	143	173	283	433	513


Notes: 1) Maximum capacitance values are shown above as 3 digit code: 2 significant figures followed by the no. of zeros e.g. 473 = 47,000 F 2) Capacitance values at 25°C, 1vrms and 1kHz. Additional case sizes and voltages available. Listed capacitance values and performance characteristics are for reference only.

3) \*X140, X150 or X250 needs to be in the part number for special thickness order.

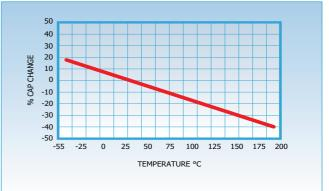
# **Specialty Products - Detonator and Pulse Energy**

Other sizes, voltages and capacitance ratings are available in single, series and series/parallel arrangement for custom applications. 500 Megohm safety bleed resistor are standard but other values are available.

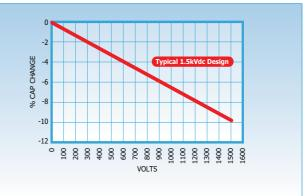
Please consult the Sales Office to best determine part size needed to meet your application requirements.



### **Temperature-Capacitance Coefficient**



### **Voltage-Capacitance Coefficient**



# Dielectric Characteristics - Pulse Energy (R)

ever is less s less
2
S

### How to Order - Detonator and Pulse Energy

RC	3640	R	124	К	102	Р	Х	т
STYLE RC = Bleed Resistor (optional)	SIZE See chart	DIELECTRIC R = R2D	CAPACITANCE Value in Picofarads. Two significant figures, followed by number of zeros: 124 = 120,000pF	TOLERANCE $J = \pm 5.0\%$ $K = \pm 10\%$ $M = \pm 20\%$ Z = +80-20% P = +100-0%	VOLTAGE VDCW Two significant figures, followed by number of zeros: 102 = 1000V	TERMINATION K = Palladium Silver for Lead Free Solder P = Palladium Silver	THICKNESS X140, X150 or X250 dependant on case size. See capacitance table.	PACKING T = Reeled